

## The University of Georgia **Cooperative Extension Service** College of Agricultural and Emirepresental Sciences (Athens

College of Agricultural and Environmental Sciences / Athens, Georgia 30602-4356

JANUARY 2006



## **BROILER TIP**...

## THE EFFECT OF COOL TEMPERATURE ON BROILER PERFORMANCE

Gas prices this winter are at some of the highest that have ever been paid by broiler producers (currently about \$1.60 per gallon of propane). As a result some broiler producers may be tempted to trim down house preheating times or lower house brooding temperatures to reduce fuel usage. The money that will be saved on the fuel bill will not compensate the money lost in bird performance. Research published in the *Poultry Science Journal* in 1996 does a good job of summarizing how critical warm brooding temperature is for getting chicks off to a good start.

A study conducted at the USDA Poultry Research laboratory in Starkville, MS brooded groups of male chicks at 95°, 90°, 85° or 80°F during the first week. Temperatures were dropped five degrees each week until the birds were three weeks of age after which temperatures for all birds were held at 70°F until the end of the study at six weeks of age. Chicks were raised in floor pens and were given unlimited access to feed and water.

At three weeks of age, body weight and feed conversion were better for the chicks brooded at warmer temperatures (Figures 1 and 2). A point that should be considered is the difference in air temperature and floor temperature. In the environmental chambers, where these studies were conducted the floor temperature was close to the air temperature. When brooding the floor temperature can have a dramatic impact on getting chicks off to a good start. Floor temperatures should be monitored prior to chick placement to ensure that they are at least 90°F. Since chicks cannot regulate their body temperatures until around 10 to 14 days of age, cool floor temperatures will reduce body temperatures and have negative impacts on body weight gains and feed conversion. The birds will not compensate for this reduced weight gain and lower market weights will result. If the body weight and feed conversion data are not enough to demonstrate the benefits of using proper brooding temperatures, the differences in mortality and ascites should help. Birds at cooler brooding temperatures had double the mortality and more than 3 times the amount of ascites (Figure 3).

FIGURE 1. The effect of brooding temperature on body weight of broiler males at 3 weeks of age. Columns with different letters differ significantly ( $P \le 0.05$ ).

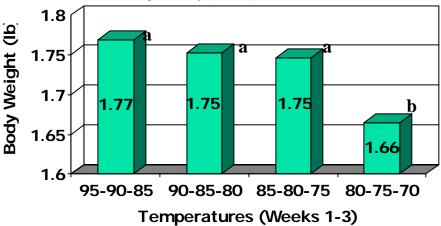


FIGURE 2. The effect of brooding temperature on feed conversion of broiler males at 3 weeks of age. Columns with different letters differ significantly ( $P \le 0.05$ ).

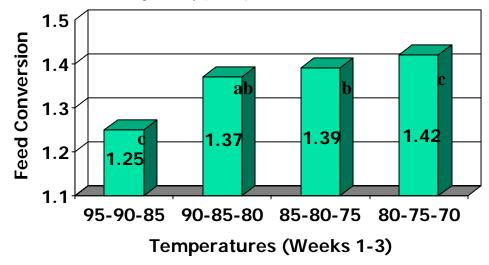
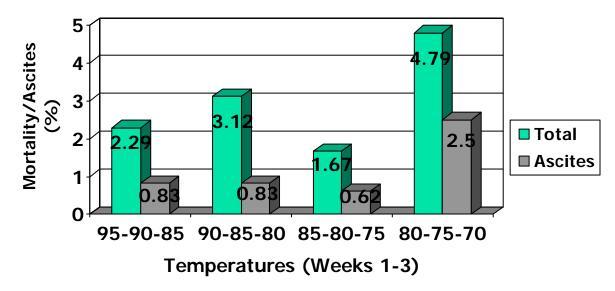


FIGURE 3. The effect of brooding temperature on mortality and ascites of broiler males at 6 weeks of age.



So if you are worried about fuel costs this winter, do not be persuaded to try to save money by reducing house temperature. Instead, focus on tightening up the broiler house, make sure that fan shutters are closing properly and install circulation fans. For additional information on minimizing heating costs this winter, read the September 2004 Poultry Housing Tip that can be found at <u>www.poultryventilation.com</u>.

Reference:

Deaton, J. W., S. L. Branton, J. D. Simmons and B. D. Lott, 1996. The effect of brooding temperature on broiler performance. Poultry Science 75:1217:1220.

Brian Fairchild

Brian D. Fairchild Extension Poultry Scientist

Mollyard

Mike Czarick Biological Ag. Eng.

\*Consult with your poultry company representative before making management changes\*

"Your local County Extension Agent is a source of more information on this subject."